

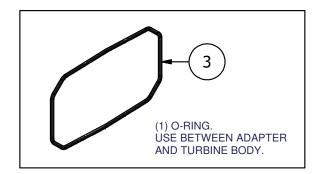
(4) #4-20 x 3/8 PLASTITE SCREW. **ÚSE TO ATTACH COMPUTER** DISPLAY TO ADAPTER.

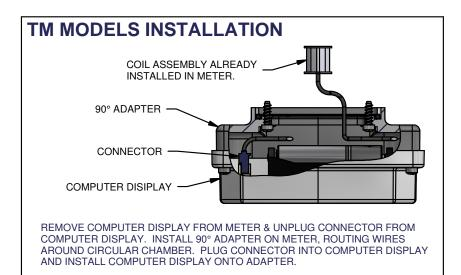


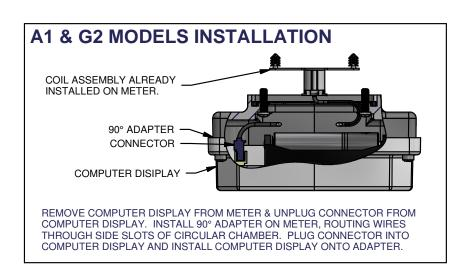
(4) #4-20 x 3/8 PLASTITE SCREW. **USE TO ATTACH ADAPTER TO** PLASTIC METER BODY.



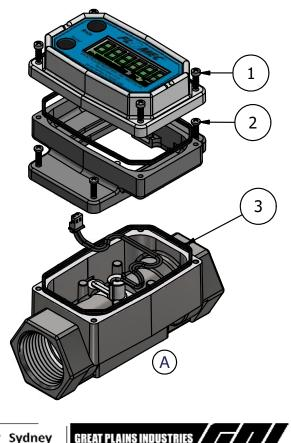
(4) #4-40 x 3/8 MACHINE SCREW. **USE TO ATTACH ADAPTER TO** METALLIC TURBINE BODIES.











Wichita ' Sydney

GREAT PLAINS INDUSTRIES /

©2020 Great Plains Industries, Inc., All Rights Reserved. Great Plains Industries, Inc. / 888-996-3837 / FLOMECmeters.com